Risk Report Titularizadora **TIPS PESOS N14** COP \$ in Millions

> TIPS A-2027: B-2032:

MZ-2032:


January-2025

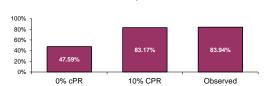
Issue Age: 94 months Pool Balance: \$65,396 millones

e & Credit Enhancements				> 120 Days Delinquency: \$5,505 MM REO \$73 MM					
Coupon	Initial Balance	Outstanding Balance	Distribution	Principal Paid%	Performing Loan	s/TIPS	External Credit Enhancement		
7.75%	\$372,617	\$863	1.7%	99.8%	А	6936.93%	TC	9	
9.40%	\$44,881	\$44,881	87.7%	0.0%	A + B	130.92%			
11.00%	\$5,428	\$5,428	10.6%	0.0%	A + B + MZ	117.04%			

Pool Prepayment

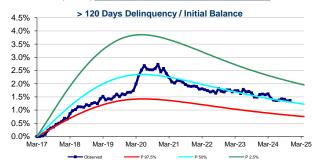
Outstanding Balance





Pool Principal Paid %

Observed Delinquency

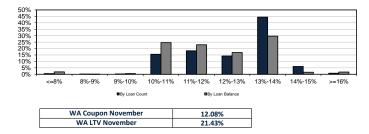


Observed Delinquency Nov: 1.36%

Pool Interest Received %



Weighted Average Coupon





Stress Scenarios

Observed

Projected amortization for different stress scenarios - CPR Prepayment: 10%, 20%, 12 Month Moving Average (MA) - and multiples of 1, 1.5, or 5 times the projected delinquency curve

Prepayment	Delinquency	A	<u>B 2032</u>	MZ 2302	<u>Residual</u>
					<u>\$mm</u>
10%	1.0	100%	100%	100%	10,877
20%	1.0	100%	100%	100%	11,097
MA	1.0	100%	100%	100%	10,840
10%	1.5	100%	100%	100%	10,532
20%	1.5	100%	100%	100%	10,812
MA	1.5	100%	100%	100%	10,484
10%	5.0	100%	100%	100%	8,288
20%	5.0	100%	100%	100%	8,898
MA	5.0	100%	100%	100%	8,173

Notes:

ming Loans/TIPS %: Principal balance of mortgage loans with delinquency less than 120 days divided by TIPS balance on the closing date.

► External Credit Enhancement: Outstanding Balance of Class A Securities Credit Enhancement Mechanism.

▶ 0% CPR: Contract payment to loans in a zero-delinguency and zero-prepayment scenario.

Prepayment is the aggregate of the sum of annualized partial and total prepayment. Weighted average (WA) prepayment of the issueance: Means the weighted prepayment times the mortgage loans balance of each month of the issueance.

Prepayment Scenario for Valuation: prepayment scenario for price vendors valuation.

Pool Interest Received: Monthly interest cash flow divided by the principal balance at the beginning of the month.

► For credit risk monitoring purposes the >120 days delinquency indicator has been projected considering the credit quality performance of a development sample of 204,300 mortgage loans. Delinquency is shown in percentiles (P2.5%, P50%, and P97.5%). For more information about the methodology of projection, see the Issue Prospectus Attachment 2.

Scenarios: Shows the projected amortization percentage of each security for different stress scenarios of prepayment and multiples of the expected delinquency. Residual amount after securities repayment is the present value discounted at the IIR of the correlative liabilities. For more information see the "Amortization and Cash Flows Tables Prepayment and Delinquency Scenarios" report at www.titularizadora.com

Weigheted Average Cuopon: Shows the pool portfolio distribution by cuopon rate ranges by amount and by quantity. By amount with respect to the mortgage loans balance and by quantity with respect to the number of mortgage loans.

▶ WA LTV: Ratio of debt principal balance to the current real estate appraisal as a weighted average times the mortgage loan principal balance.

WA Interest Rate: Weighted average interest rate times the mortgage loans principal balance.

"Titularizadora Colombiana S.A. releases this document strictly for the investors' information purposes. Although the data included here come from sources International a constraint as a resident on a social state of the internation and page. A manager the state manager the state manager that is a social state of the statee of the state of information. Variations may happen after the release of such information, therefore Titularizadora Colombiana S.A. reserves the right to change or update them at any time and without notice."

