

Risk Report TIPS PESOS N21 COP \$ in Millions

April-2025

Issue Age: 46 months Pool Balance: \$151,674 MM

> 120 Days Delinquency: \$3,414 MM

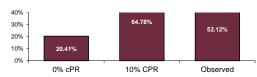
Outstanding Balance & Credit Enhancements

•									
TIPS	Coupon	Initial Balance	Outstanding Balance	Distribution	Principal Paid%	Performing Loans	<u>/TIPS</u>	External Credit Enhance	<u>:ement</u>
A-2034:	6.06%	\$290,500	\$112,362	82.5%	61.3%	Α	131.95%	TC	1,124
B-2036:	6.70%	\$31,008	\$18,876	13.9%	39.1%	A + B1	112.97%		
B-2036:	11.60%	\$4.896	\$4.896	3.6%	0.0%	A + B1 + B2	108.91%		

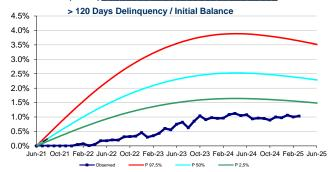
Pool Prepayment

Observed March	12 Month Moving Average	WA Prepayment	CPR Scenario: Valuation Projection April
8.49%	10.28%	13.16%	10.29%

Pool Principal Paid %

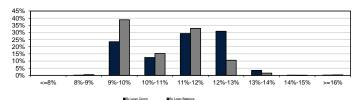


Observed Delinquency

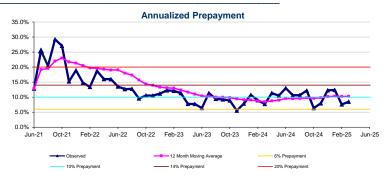




Weighted Average Coupon



WA Coupon March	10.74%
WA LTV March	31.29%



Stress Scenarios

Projected amortization for different stress scenarios - CPR Prepayment: 10%, 20%, 12 Month Moving Average (MA) - and multiples of 1, 1.5, or 5 times the projected delinquency curve

Prepayment	Delinquency	Α	B 2030	B 2301	Residual
10%	1.0	100%	100%	100%	19,584
20%	1.0	100%	100%	100%	18,645
MA	1.0	100%	100%	100%	19,547
10%	1.5	100%	100%	100%	18,158
20%	1.5	100%	100%	100%	17,556
MA	1.5	100%	100%	100%	18,134
10%	5.0	100%	100%	100%	9,582
20%	5.0	100%	100%	100%	10,794
MA	5.0	100%	100%	100%	9,627

Notes:

- ▶ Performing Loans/TIPS %: Principal balance of mortgage loans with delinquency less than 120 days divided by TIPS balance on the closing date.
- External Credit Enhancement: Outstanding Balance of Class A Securities Credit Enhancement Mechanism.
- Prepayment is the aggregate of the sum of annualized partial and total prepayment. Weighted average (WA) prepayment of the issueance: Means the weighted prepayment times the mortgage loans balance of each month of the issueance
- ► Prepayment Scenario for Valuation: prepayment scenario for price vendors valuation
- Pool Interest Received: Monthly interest cash flow divided by the principal balance at the beginning of the month.
- For credit risk monitoring purposes the >120 days delinquency indicator has been projected considering the credit quality performance of a development sample of 204,300 mortgage loans. Delinquency is shown in percentiles (P2.5%, P50%, and P97.5%). For more information about the methodology of projection, see the Issue Prospectus Attachment 2.
- ► Scenarios: Shows the projected amortization percentage of each security for different stress scenarios of prepayment and multiples of the expected delinquency. Residual amount after securities repayment is the present value discounted at the IIR of the correlative liabilities. For more information see the "Amortization and Cash Flows Tables Prepayment and Delinquency Scenarios" report at www.titularizadora.com
- ▶ Weigheted Average Cuopon: Shows the pool portfolio distribution by cuopon rate ranges by amount and by quantity. By amount with respect to the mortgage loan balance and by quantity with respect to the number of mortgage loans
- ▶ WA LTV: Ratio of debt principal balance to the current real estate appraisal as a weighted average times the mortgage loan principal balance.
- ▶ WA Interest Rate: Weighted average interest rate times the mortgage loans principal balance.

"Titularizadora Colombiana S.A. releases this document strictly for the investors' information purposes. Although the data included here come from sources deemed as trustable by the company, Titularizadora Colombiana S.A. does not guarantee their accuracy, In no case its content may be considered as a financial or legal opinion nor as a business or investment recommendation by the company, Neither may it be considered as an invitation to do business or as on effer to buy or sell any kind of security. In any case, "Intularizadora Colombiana S.A. is not responsible for the investment decisions made, or the resident any operation carried out by the addressees or any third parties based on the information contained in this document. Such responsibility falls exclusively on the investors that use such information in the information is a such as the proper of the property of the investors that use such information is property of the investors of the property of the investors that use such information is property of the property