

Risk Report

Amounts in thousand UVR's

June-2025

Issue Age: 91 months
Pool Balance: 194,646
> 120 Days Delinquency: 24,028
Avalúo de BRP:

Outstanding Balance & Credit Enhancements

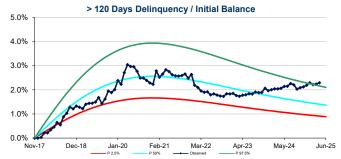
Outstanding Balance	Distribution	Principal Paid%	Performing Loans/TIPS		External Credit Enl	<u>hancement</u>
23,115.1	14.3%	97.6%	Α	738.13%	TC	231
105,371.0	65.2%	0.0%	A + B	132.79%		
20,020.5	12.4%	0.0%	A + B + MZ	114.89%		
13,171.5	8.1%	0.0%	A + B + MZ + C	105.53%		
	Balance 23,115.1 105,371.0 20,020.5	Balance Distribution 23,115.1 14.3% 105,371.0 65.2% 20,020.5 12.4%	Balance Distribution Principal Paid% 23,115.1 14.3% 97.6% 105,371.0 65.2% 0.0% 20,020.5 12.4% 0.0%	Balance Distribution Principal Paid% Performing Loans/TII 23,115.1 14.3% 97.6% A 105,371.0 65.2% 0.0% A + B 20,020.5 12.4% 0.0% A + B + MZ	Balance Distribution Principal Paid% Performing Loans/TIPS 23,115.1 14.3% 97.6% A 738.13% 105,371.0 65.2% 0.0% A + B 132.79% 20,020.5 12.4% 0.0% A + B + MZ 114.89%	Balance Distribution Principal Paid% Performing Loans/TIPS External Credit En 23,115.1 14.3% 97.6% A 738.13% TC 105,371.0 65.2% 0.0% A + B 132.79% 20,020.5 12.4% 0.0% A + B + MZ 114.89%

Pool Prepayment

Observed Apr	12 Month Moving Average	WA Prepayment	CPR Scenario: Valuation Projection June
10.41%	11.51%	11.51%	11.58%



Observed Delinquency_____



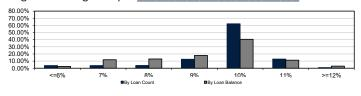
Observed Delinquency Apr: 2.29%



Weighted Average Coupon_

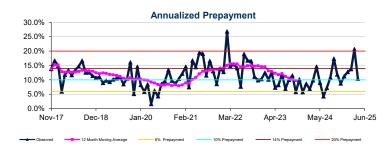
WA Coupon April

LWA LTV April



8.77%

33.57%



Stress Scenarios

Projected amortization for different stress scenarios - CPR Prepayment: 10%, 20%, 12 Month Moving Average (MA) - and multiples of 1, 1.5, or 5 times the projected delinquency curve

Prepayment	Delinquency	<u>A</u>	<u>B</u>	MZ	<u>C</u>	Residual thousand UVR
10%	1.0	100%	100%	100%	100%	6,093
20%	1.0	100%	100%	100%	100%	7,578
MA	1.0	100%	100%	100%	100%	6,318
10%	1.5	100%	100%	100%	100%	5,000
20%	1.5	100%	100%	100%	100%	6,649
MA	1.5	100%	100%	100%	100%	5,255
10%	5.0	100%	100%	100%	100%	-
20%	5.0	100%	100%	100%	100%	633
MA	5.0	100%	100%	100%	100%	-

Notes:

- Performing Loans/TIPS %: Principal balance of mortgage loans with delinquency less than 120 days divided by TIPS balance on the closing date
- ► External Credit Enhancement: Outstanding Balance of Class A Securities Credit Enhancement Mechanism.
- ► 0% CPR: Contract payment to loans in a zero-delinquency and zero-prepayment scenario.
- ► Prepayment is the aggregate of the sum of annualized partial and total prepayment. Weighted average (WA) prepayment of the issueance: Means the weighted prepayment times the mortgage loans balance of each month of the issueance.
- Prepayment Scenario for Valuation: prepayment scenario for price vendors valuation.
- ▶ Pool Interest Received: Monthly interest cash flow divided by the principal balance at the beginning of the month.
- ► For credit risk monitoring purposes the >120 days delinquency indicator has been projected considering the credit quality performance of a development sample of 204,300 mortgage loans. Delinquency is shown in percentiles (P2.5%, P50%, and P97.5%). For more information about the methodology of projection, see the Issue Prospectus Attachment 2.
- Scenariors: Shows the projected amortization percentage of each security for different stress scenarios of prepayment and multiples of the expected delinquency.
 Residual amount after securities repayment is the present value discounted at the IIR of the correlative liabilities. For more information see the "Amortization and Cash Flows Tables Prepayment and Delinquency Scenarios" report at www.ttluarizadora.com
 Weigheted Average Cuopon: Shows the pool portfolio distribution by cuopon rate ranges by amount and by quantity. By amount with respect to the mortgage loan
- balance and by quantity with respect to the number of mortgage loans.
- ➤ WA LIV: Ratio of debt principal balance to the current real estate appraisal as a weighted average times the mortgage loan principal.
- ► WA Interest Rate: Weighted average interest rate times the mortgage loans principal balance.

"Titularizadora Colombiana S.A. releases this document strictly for the investors' information purposes. Although the data included here come from sources deemed as trustable by the company, Titularizadora Colombiana S.A. does not guarantee their accuracy. In no case its content may be considered as a financial or legal opinion nor as a business or investment recommendation by the company, Neither may it be considered as an invitation to do business or as an offer to buy or sell any kind of security, In any case, Titularizadora Colombiana S.A. is not responsible for the investment decisions made, or the result of any operation carried out by the addresses or any third parties based on the information contained in this document. Such responsibility falls exclusively on the investors that use information. Variations may happen after the release of such information, therefore Titularizadora Colombiana S.A. reserves the right to change or update them at any time and without notice."